- > IM-240DNE
- > IM-240DNE-21
- > IM-240DNE-23

daily ice production capacity of up to 240kg





Cube ice is perfectly symmetrical and leaves a good impression with its hard, crystal clear quality that melts very slowly; allowing customers to enjoy their favourite drink longer. The IM series allows more flexibility of application with each range offering ice

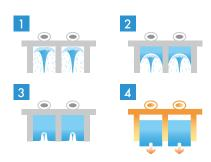
in variable sizes alongside a design for uncomplicated usage from start to finish.

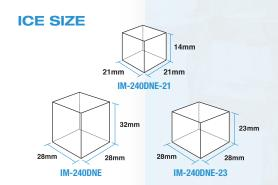
FEATURES

- > smart computer board technology
- > slide-in air filter for easy cleaning
- > LED error indicator for easy diagnosis
- stainless steel exterior

- > less water consumption
 - > units designed stackable for higher ice capacity (model: XNE Extender Series)

UNIQUE ICE PRODUCTION SYSTEM FOR ICE CUBE







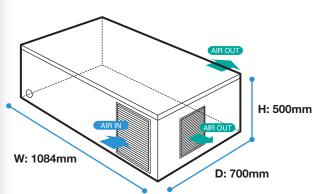




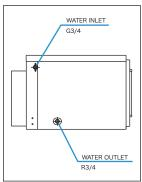


UBE ICE MAKER SERI

CUBE ICE MAKER STACKABLE AIR SYSTEM

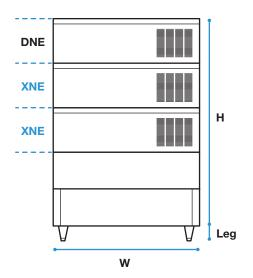


BACK VIEW



XNE - EXTENDER SERIES CONFIGURATION





MODEL MARK		INA O AODAIG	IN OADDUE OA	III O AODNIE OO
MODEL NAME		IM-240DNE	IM-240DNE-21	IM-240DNE-23
ICE DIMENSIONS (MM) (W x D x H)		28 x 28 x 32	21 x 21 x 14	28 x 28 x 23
DIMENSIONS (MM) (W x D x H)		1084 x 700 x 500		
PACKED DIMENSIONS (MM) (W x D x H)		1196 x 825 x 640		
WEIGHT (NETT/GROSS)		88 KG / 106 KG		
AMPERAGE / STARTING AMPERAGE		6.6A / 35A		
ELECTRICAL CONSUMPTION		1330 W		
REFRIGERANT CHARGE		R404a		
HEAT REJECTION (AT32°C/WT21°C)		2870 W (2470 kcal/h)		
ICE PRODUCTION PER 24H (15MM)	(AT10°C/WT10°C)	240 KG	217	225 KG
	(AT21°C/WT15°C)	230 KG	210	215 KG
	(AT32°C/WT21°C)	210 KG	190	195 KG
WATER CONSUMPTION PER 24H (AT21°C/WT15°C)		0.38 m ³	0.47 m ³	0.40 m ³
		1.7L / 1KG ICE	2.2L / 1KG ICE	1.9L / 1KG ICE
ICE PRODUCTION (AT21°C/WT15°C)	FREEZE CYCLE TIME	18 MIN	15 MIN	17 MIN
	PER CYCLE	3.2 KG / 140 PCS	2.1 KG / 360 PCS	2.38 KG / 140 PCS
MODE		Available also in Water Cooled models.		

• WARRANTY:

Two years parts & labour for entire unit, 3rd year on compressor only. Excluding door & exterior damages

OPERATING CONDITIONS: • Voltage Range: 198V-254V • Ambient Temperature: 1°-40°C • Water Supply: 5°-35°C / 0.07-0.8 Mpa / 7.25-116 PSI • AC Supply Voltage: 1/220-240V / 50 Hz *60Hz units are available upon request

(1)